FAIRFIELD POLICE DEPARTMENT

Monthly Report – June 2017



Chief Gary MacNamara

Fairfield Police Department

www.fpdct.com

Fairfield Police Monthly Report – June 2017

This page intentionally left blank.

Section 1: Bureau / Division Reports

- Patrol Division
- Support Services Bureau
- Special Services Bureau

Section 2: Statistical Activity Summary

Overall Activity

Calls for Service - Total

Alarm Response Summary

Calls for Service - Detailed

Motor Vehicle Activity

Motor Vehicle Accidents

Motor Vehicle Enforcement - Action

Motor Vehicle Enforcement - Violation Type

Parking Ticket Summary

Criminal Activity

Criminal Incidents by Patrol

Criminal Activity by Month

Criminal Arrests by Month

Section 1: Bureau / Division Reports

Noteworthy Police Work

Lt. Bloch recognized Officer DeAngelis and Officer Quiles for their proactive enforcement that resulted in the arrest of an individual for drug sales. They seized 200 grams of marijuana and over \$2,000 in cash.

Lieutenant Cain of the Connecticut State Police recognized Fairfield Police officers for their assistance in stopping a reckless driver on I-95. Our officers deployed stop sticks and assisted in the arrest of the driver.

The manager of the Pequot Yacht Club sent a letter thanking our Marine Unit for their participation in the PYC Southport Harbor Safety Drill.

Sgt. Zdru recognized Officer Quiles for his work in apprehending two suspects in the process of committing a burglary. Officer Quiles had responded to a burglar alarm, observed a male exiting a window. There was a second subject also involved. He pursued both on foot and was able to take them into custody.

Sergeant VanDerheyden recognized Officer Wilkie, Officer Zerella, Officer Wells and Officer Wikman for their work in locating a subject who had just stolen \$400 in cash from the Jennings Beach guard shack.

A letter was received thanking Sergeant Riendeau, Sergeant Paris, Officer Burke and Officer Mazzocchi for their quick and efficient investigation into a missing person complaint.

On June 9th members of the Fairfield Police Department participated in the annual Special Olympics Torch Run. The run comes through Fairfield on the Post Road and makes a short stop at Sherman Green..



On June 10th several members of the Fairfield Police Department along with First Selectman Tetreau and State Senator Hwang participated in the annual Juneteenth Parade in Bridgeport.



On June 14th, members of the Fairfield Police Canine Unit accepted a donation to the canine program from Dr. Janice Duffy of Norwalk Veterinary Hospital and Sue Gabriel. This was for their assistance with the Animal Nation Fundraiser conducted in April.



Patrol

17-20899 | 2:50 PM | Investigation | Vaspasiano, A | Peoples Bank / Black Rock Tpk

Multiple Patrol Officers assisted Detectives after a Skimming Device was located on the People's Bank ATM.

- The interior ATM Machines located inside the ATM Vestibule were compromised.
- Surveillance was conducted and the incident is under investigation. .

17-21808 | 12:35 AM | Burglary | Quiles, R | 00500 Algonquin Rd

ECC received a report of alarm activation at the Brooklawn Country Club Pool House

- Sgt. Zdru and Off. Quiles arrived and discovered two male suspects inside the building
- The two male suspects ran out and Officer Quiles was able to catch up to the suspects and take them both into custody.
- Both suspects were in possession of knives; one more than 4" in length
- Both suspects were charged with Burglary, Trespass and Possession of a Deadly weapon.
- One suspect had multiple outstanding warrants that were served at FPD.

17-23631 | 6:10 PM | Assistance / Ct. State Police | Kaesmann, E | 00001 195 North Bd.

State Police Troop G reported a reckless driver on I-95 in Fairfield traveling in the northbound center median divider. Officer Colwell located the vehicle on I-95 in the area of Exit 21 with the vehicle's left side tires riding on the Jersey barrier (off the roadway).

- Off. Colwell attempted to stop the vehicle with Officer Kaesmann following behind.
- Sgt. Paris deployed stop sticks and spiked the right side tires of the vehicle.
- The vehicle came to a stop and again accelerated forward into the open door of a State police cruiser.
- Fairfield officers assisted State police in removing the suspect from the vehicle and taking him into custody.
- Officer Sudora, Certified Drug Recognition Expert observed the subject in the emergency room and conducted follow up drug testing once the subject was transported to State Police Troop G.

17-23336 | 2:59 PM | Armed Robbery | Fuller, E | 90 Roberton Crossing

ECC received a report of an attempted carjacking involving two suspects at Woodfield Village on Easton Turnpike. The victim reported he refused to turn over his car keys and the suspects fled the scene in a dark colored sedan.

- Trumbull Police reported a carjacking in their town several hours earlier with similar suspects. Patrol Officers responded to the Easton Turnpike area and searched for the armed suspects and a dark colored vehicle.
- During the course of the search, Sergeant Riendeau initiated a motor vehicle stop on a vehicle of similar description in Stratfield center, on scene investigation determined that the individuals responsible for the robbery were in the vehicle and they were in possession of a facsimile firearm.
- One Adult and One Juvenile charged with Robbery and other related charges.

17-23910 | 2:45 AM | M/V Stop - Narcotics | DeAngelis & Quiles | Tunxis Hill Rd/Villa During the course of a M/V stop, Off. DeAngelis observed contraband inside the vehicle and Off. Quiles acquired an admission from the operator of his ongoing drug sales.

- Two bags of Marijuana were discovered in the vehicle, along with a scale, baggies, and cash. Further investigation revealed additional marijuana and cash at his home.
- Suspect charged with multiple Drug and Intent to sell charges.

Patrol officers responded to two separate untimely deaths, both were turned over to the Detective Bureau and under investigation as suicides.

Support Services Bureau

Training

Several officers were sent to the following classes:

- TEEX Active Shooter Incident Management Training
- Spotlight on Fraud
- Police Motorcycle Operations
- CWF Strangulation Training
- Party Dispersal Techniques
- Police Mountain Bike School
- C.O.L.L.E.C.T. Recertification Training

Animal Control

Complaints: 104

Wildlife related complaints: **47** Wildlife tested for rabies: **4**

Wildlife testing positive for rabies: **0** Animals impounded: **15 dogs, 1 cat**

Animal bites: **6** Enforcement:

Written warnings: 10

Infractions: 2
Misdemeanors: 0
Sold as pet: 1 dogs

Animals available for adoption: 1 dog

Special Services Division

Traffic Safety Unit

Traffic Stops: **193** Infractions: **126**

Misdemeanor Summonses: 4
Accidents Investigated: 12
Car Seat Installations: 16

Other Activities:

• Click It or Ticket campaign

• Decoy Car Deployment

• South Benson Stop Sign Enforcement

• South Benson Island Study Report

• Distracted Driving Campaign

• MADD Media Event

Marine Unit

	Apr	May	Jun	July	Aug	Sep	Oct	Nov
Complaints	3	9	26					
Boats Towed	0	2	1					
Written Warnings	0	0	0					
Arrests	0	0	0					
Safety Inspections	0	13	13					
Total Calls For Service	3	23	40					
Hours Underway	30	25	75					

Traffic Crash Investigations

Total Accidents Investigated: 101

Search Warrants: 2 Arrest Warrants: 2

Misdemeanor Summons Issued: 2

Infractions Issued: 8

Community Events:

Relay for Life

• Summer Market

• MS Bike Ride

• Fairfield Firefighters 5K and Half-Marathon

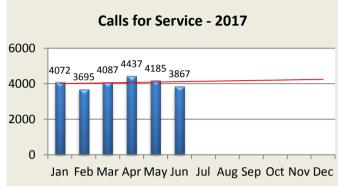
Section 3: Statistical Activity Summary

TOTAL CALLS FOR SERVICE

Calls for Service	Jan	Feb	Mar	Apr	May	Jun	Jul	Aug	Sep	Oct	Nov	Dec	YTD
2016	3978	3847	4297	4694	4397	4011	4459	5191	4391	4281	4111	3820	51,477
2017	4072	3695	4087	4437	4185	3867							24,343

Note: Includes miscellaneous calls that may not be listed under the call analysis section

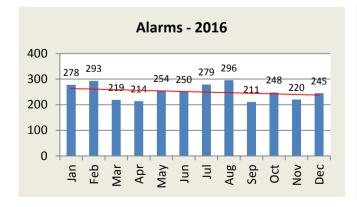


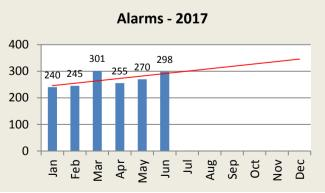


ALARM RESPONSE SUMMARY

Total Alarms	Jan	Feb	Mar	Apr	May	Jun	Jul	Aug	Sep	Oct	Nov	Dec	YTD
2016	278	293	219	214	254	250	279	296	211	248	220	245	3,007
2017	240	245	301	255	270	298							1,609

False Alarms	Jan	Feb	Mar	Apr	May	Jun	Jul	Aug	Sep	Oct	Nov	Dec	YTD
2016	273	291	217	214	251	236	264	257	189	234	203	230	2,859
2017	221	230	284	240	254	280							1,509



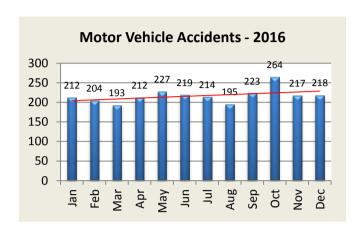


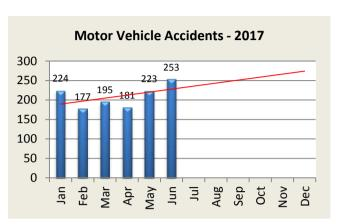
Calls For Service - Detailed Summary

Calls for Service - Type	Jan	Feb	Mar	Apr	May	Jun	Jul	Aug	Sep	Oct	Nov	Dec	YTD
911 Hang Up	6	8	2	7	7	16		3.0.6	0.010		7101		46
Abandoned Vehicles	8	11	19	15	4	10							67
Alarms	240	245	301	255	270	298							1609
Animal Complaints	67	74	78	96	98	111							524
Assaults	1	1	3	7	4	3							19
Assistance	128	145	174	171	164	180							962
Bank Escorts	20	19	22	19	22	25							127
Bomb Threats	0	0	0	0	0	0							0
Breach of Peace	45	52	38	57	74	52							318
Burglary	11	4	3	9	8	17							52
BusinessChecks	1334	1021	1106	1120	1211	982							6774
Cancelled Alarms	48	47	62	35	54	64							310
Community Events	77	22	56	37	65	36							293
Door Open	6	5	7	8	7	11							44
Drowning	0	0	0	0	0	0							0
EMS	356	348	379	380	392	328							2183
Funeral Escorts	18	11	20	15	22	14							100
Harassment	16	14	11	6	15	19							81
Intoxicated Subjects	3	5	8		5	1							22
Investigations	160	174	209	209	199	229							1180
Larceny	25	18	20	20	21	39							143
MVA	224	177	195	181	223	253							1253
Medical Alarms	1	1	3	1	2	0							8
Psychiatric calls	3	0	2	2	3	1							11
Missing Persons	1	1	2	4	8	5							21
Narcotic Violations	20	14	12	20	10	7							83
Noise Complaints	17	30	33	28	47	42							197
Parking Complaints	33	30	33	35	31	44							206
Pistol Permit Apps	20	13	23	11	14	19							100
Reckless Driver	23	20	27	32	44	53							199
Recovered Property	16	16	15	23	26	27							123
Road Hazard	24	37	57	21	46	34							219
Robbery	1	0	0	0	2	1							4
Sex Violation	1	0	1	0	1	4							7
Shoplifter	12	14	13	6	14	22							81
Stolen Vehicles	5	7	2	9	3	3							29
Suicide	1	0	1	1	0	2							5
Suicide Attempts/Threats	6	1	0	4	9	7							27
SuspiciousActivity	82	56	84	78	67	72							439
Theft from MV	13	9	11	15	18	32							98
Trespasser	4	9	8	4	7	7							39
Vandalism	6	8	10	19	13	11							67

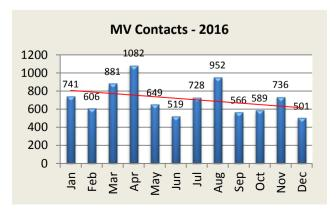
MOTOR VEHICLE ACTIVITY

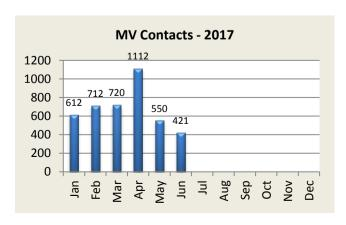
MV Accidents	Jan	Feb	Mar	Apr	May	Jun	Jul	Aug	Sep	Oct	Nov	Dec	YTD
2016	212	204	193	212	227	219	214	195	223	264	217	218	2,598
2017	224	177	195	181	223	253							1,253





MV Enforcement	Jan	Feb	Mar	Apr	May	Jun	Jul	Aug	Sep	Oct	Nov	Dec	YTD
Warnings - 2016	426	347	518	432	317	255	382	406	310	348	313	297	4,351
2017	357	360	330	368	281	207							1,903
Infractions - 2016	249	203	283	563	275	215	287	481	200	199	379	177	3,511
2017	190	288	311	663	219	173							1,844
Misdemeanor - 2016	43	34	45	64	37	35	43	44	30	18	19	19	431
2017	39	36	54	52	42	23							246
			-	-				-			-		•
Custodial - 2016	6	7	9	9	3	9	12	4	8	11	7	2	87
2017	8	11	6	18	5	8							56
			-	-				-			-		-
DUI Arrests - 2016	8	8	13	5	6	7	5	7	11	10	7	6	93
2017	6	2	11	6	4	9							38
	-	-	-	-	-		-			-	-	-	
MV Contacts - 2016	741	606	881	1082	649	519	728	952	566	589	736	501	8,550
2017	612	712	720	1112	550	421							4,127





MV Enforcement: Type	Jan	Feb	Mar	Apr	May	Jun	Jul	Aug	Sep	Oct	Nov	Dec	YTD
Speeding Violations	120	171	212	64	124	83							774
Seatbelt Violations	11	28	11	220	33	36							339
Registration Violations	41	47	58	60	40	39							285
License Violations	22	22	29	36	23	22							154
Distracted Driving	14	27	17	360	37	14							469
Suspended Licence	21	19	32	36	25	17							150
Traffic Light Violation	24	29	17	18	20	7							115

The above incidents are a overview of common violations. These statistics are not the only motor vehicle enforcement actions taken. The above show top 6 violations for the month.

PARKING TICKET SUMMARY

Total Issued	Jan	Feb	Mar	Apr	May	Jun	Jul	Aug	Sep	Oct	Nov	Dec	YTD
2016	439	353	468	380	402	456	790	690	549	382	415	397	5721
2017	281	320	448	461	436	564							2510

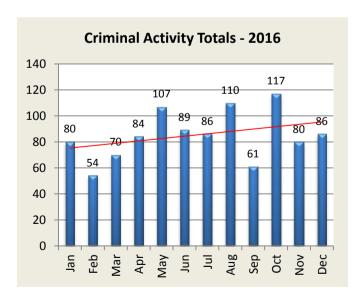


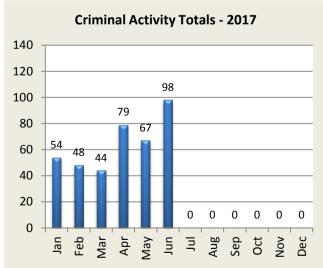


CR	M	IN	Λ	П	Ν	CI	D	E۱	T T	2
чΝ	17.7		/=\	ь і	I N. I	ч			ч.	٠,

Criminal Incidents: Patrol	R2	R3	R4	R5	B2	В3	B4	B5
Larceny	3	3	16	2	5	4	25	7
Vandalism	1	1	3	1	1	1	1	2
MV Theft / Attempt	0	0	0	0	3	0	0	0
Burglary / Attempt	3	2	3	2	0	4	1	0
Assault	1	0	0	0	0	1	0	1
Robbery	0	0	0	0	0	0	1	0

Criminal Activity: Month	Jan	Feb	Mar	Apr	May	Jun	Jul	Aug	Sep	Oct	Nov	Dec	YTD
Larceny - 2016	46	20	39	56	70	50	45	62	30	84	50	55	607
2017	32	27	26	35	38	65							223
Vandalism - 2016	14	19	11	12	19	10	14	23	12	17	11	9	171
2017	6	8	10	19	12	11							66
	•	•		•						•	•		
MV Theft / Attempt -2016	5	3	3	3	4	5	8	5	5	2	6	12	61
2017	5	8	3	9	3	3							31
Burglary / Attempt - 2016	4	8	5	6	7	18	13	17	11	6	7	5	107
2017	9	4	3	9	8	15							48
Assault - 2016	9	2	11	4	4	4	6	3	3	6	4	3	59
2017	1	1	2	7	4	3							18
Robbery - 2016	2	2	1	3	3	2	0	0	0	2	2	2	19
2017	1	0	0	0	2	1							4
	•	•		•						•	•		
Totals - 2016	80	54	70	84	107	89	86	110	61	117	80	86	1,024
2017	54	48	44	79	67	98	0	0	0	0	0	0	390





Criminal Arrests by Month	Jan	Feb	Mar	Apr	May	Jun	Jul	Aug	Sep	Oct	Nov	Dec	YTD
Larceny - 2016	23	29	22	33	39	18	20	31	30	39	34	15	333
2017	30	18	29	25	39	19							160
Vandalism - 2016	0	2	1	0	0	0	0	0	0	2	0	0	5
2017	0	0	0	5	1	0							6
MV Theft / Attempt -2016	1	0	0	1	0	0	0	1	0	0	1	0	4
2017	0	0	0	0	0	0							-
Burglary / Attempt - 2016	2	1	3	12	7	0	5	3	3	4	6	2	48
2017	4	1	1	4	1	9							20
Assault - 2016	9	2	8	5	5	1	2	5	2	4	1	6	50
2017	2	3	1	5	9	4							24
Robbery - 2016	0	0	0	4	2	1	0	0	0	0	0	2	9
2017	6	0	0	0	1	1							8
Total - 2016	23	29	22	33	39	18	20	31	30	39	34	15	333
2017	42	21	31	39	51	33							217

